ANNUAL REPORT

2018-2019



VISION

A world where science and innovation are universally accepted as essential to a safe, nutritious, and sustainable food supply for everyone.

MISSION

To advance the science of food and its application across the global food system.

FROM OUR CEO

There is value in reflecting on the past, if for no other reason than to see how far we've come. As I think about the last year, I am filled with pride—we have accomplished so much and moved the organization forward significantly in the last 12 months. We have also learned a lot in the process.

One of the efforts I am most proud of is our growing effort to improve diversity, inclusion, and equity within IFT. Our community has truly embraced the desire to cultivate an environment where people of all backgrounds, beliefs, and experiences feel welcome, safe, and respected, and because of that, we are seeing our newest promise—Include—come to life more every day.

It was also exciting to see our Global Food Traceability
Center work with the World Wildlife Fund for Nature (WWF)
to organize its first "trackathon" event in Bangkok, Thailand.
The trackathon was designed to identify new, unique ways to
tackle seafood traceability and was so successful that two
additional events were planned for the fall of 2019.

On the pages that follow, you will see a snapshot of our many accomplishments aligned with IFT's strategic promises. Each of these have set the table for many big endeavors on the horizon in our next fiscal year, including embarking on a new strategic planning and program review process, reimagining our annual event, and continuing to embed diversity, inclusion, and equity in every aspect of the organization. These efforts are acutely focused on enhancing our members' experiences with IFT now and for many years to come.

Christie Tarantino-Dean, FASAE, CAE Chief Executive Officer Institute of Food Technologists



"There is value in reflecting on the past, if for no other reason than to see how far we've come."

IFT BY THE NUMBERS

MEMBERSHIP BY SEGMENT*



Industry/Other





MEMBERSHIP BY GEOGRAPHY*





TOP JOB FUNCTIONS AMONG MEMBERSHIP*












TOP COMPANY CATEGORIES AMONG MEMBERSHIP*











DELIVERING ON OUR PROMISES

DEVELOP

Advance and Promote Careers in the Science of Food

1,736 721

participated in the **Gut Microbiome and** Food Security and **Sustainability Deep** Dives at IFT19

technical research papers (posters) showcased at IFT19

155

competitors participated in 25 oral and poster research competitions at IFT19, with \$56,250 in cash prizes awarded

Interest in plant-based and alternative proteins surges and IFT responds



IFT19 attendees participated in 9 scientific sessions on the topic

registrations for alternative protein webcasts or virtual events

participants at an alternative proteins short course

new professionals and 8 peer mentors participated in the 2019 Emerging Leaders Network program

people accessed flexible, ondemand, just-in-time education in the form of webcasts, online courses, and the IFTNEXT Food Disruptors podcast

6,922

downloads of the 8 new episodes of the IFTNEXT Food Disruptors podcast



students across the globe participated in the 4th Annual Global Summit

students attended the Student Food Innovators program at IFT19

applications for the IFTSA **Product Development Competition and College** Bowl

NETWORK

Establish Productive and Interactive Global Networks



unique members across 24 divisions

- The divisions organized 12 webcasts, sent 50 newsletters, recorded 5 podcasts, created 4 infographics, launched 1 new mentorship program, and piloted a new global summit format.
- At IFT19, divisions hosted 14 separate social events with 1,070 members attending alongside a Division Networking event which had 470 attendees.



job interviews took place during the IFT19 Career Center Live event

300

around the world

emerging companies showcased their innovative products and solutions in the high-profile IFT*NEXT* Startup Alley at IFT19



DELIVERING ON OUR PROMISES

INNOVATE

Promote Science, Technology, and Thei Application 1st

"Trackathon" event in Thailand, bringing together six teams to solve nine pressing seafood traceability challenges.



11

kiosks and presentations featuring food industry traceability experts were showcased at the first-ever Traceability Central at IFT19. 446

peer-reviewed articles published in 2018 in IFT's three scientific journals: the Journal of Food Science, Comprehensive Reviews in Food Science and Food Safety, and Journal of Food Science Education. #1

overall ranking among all food science and technology journals for the IFTproduced *Comprehensive Reviews* in Food Science and Food Safety (CRFSFS), according to the Journal Citations Report.

75

investment-ready startups applied for the 2019 IFTNEXT Food Disruption Challenge™

- En Solución took home the \$25,000 grand prize
- Heliponix was selected for the \$5,000 People's Choice Award

5

editorial and design awards for Food Technology magazine, including National Bronze Awards in the 2019 Azbee Awards for the March 2018 cover story Earnings Grow, Wage Gap Shrinks and the May 2018 cover design Mimicking Meat. 743

pages of editorial copy published in *Food Technology* magazine, providing the latest news, insights, and original reportingonthescienceoffood.



ADVOCATE

Address Issues and Influence Outcomes



400+

IFT members from academia, industry, and government participated in a survey to identify key research gaps in the science of food



3.8 million

total media impressions, reflecting the high-quality, strategic outlets IFT appeared in last year 123,204

followers on social media, representing a 67% increase over previous year

150%

increase in social media engagement across channels

6

advocacy toolkits providing members fact-based, scientific resources on important food-related topics for their own information and use in communicating with different audiences



continued active involvement in the Codex Alimentarius Commission and its committees on Nutrition and Foods for Special Dietary Uses, Food Hygiene, Food Additives, Contaminants in Food, and Food Labeling



launched Quarterly Codex Alimentarius Newsletter to keep members informed of Codex developments and related news and resources of FAO and WHO

DELIVERING ON OUR PROMISES

INCLUDE

Enable Diversity, Inclusion, and Equity



1st

full year as IFT's fifth strategic promise



celebrating attendees'

nursing women

Sarah's Circle toiletry product donations to assist at-risk women

AWARDS & RECOGNITION



Honoring leaders and innovators for their contributions to advancing the science of food

CLASS OF 2019 FELLOWS

Martin Cole, PhD, CFS Senior Director CSIRO—Commonwealth Scientific and Industrial Research Organisation

John Coupland, PhD, CFS Professor of Food Science, The Pennsylvania State University

Milda E. Embuscado, PhD, CFS Senior Principal Scientist, McCormick & Co.

Christopher J. Findlay, PhD, CFS Chairman, Compusense

Lauren S. Jackson, PhD, CFS Chief, Process Engineering Branch CFSAN, Food and Drug Administration

Alejandro G. Marangoni, PhD Professor, Research Chair, University of Guelph

Elena M. Castell-Perez, PhD Professor, Texas A&M University

Hosahalli S. Ramaswamy, PhD Professor of Food Process Engineering, McGill University

R. Roger Ruan, PhD
Professor and Director, University of Minnesota

Josip Simunovic, PhD Research Professor, North Carolina State University

Phillip S. Tong, PhD
Professor Emeritus, Cal Poly State University

Martha Verghese, PhD, CFS Professor and Chair, Alabama A&M University

ACHIEVEMENT AWARD RECIPIENTS

Nicolas Appert Award
D. Julian McClements, PhD
Professor, University of Massachusetts-Amherst

Hang Xiao, PhD Professor, University of Massachusetts-Amherst William V. Cruess Award for Excellence in Teaching

M. Mónica Giusti, PhD

Colin Dennis, CBE, DL, PhD, CFS, CSci Chair of Board of Trustees, IFIS Publishing and British Nutrition Foundation

W.K. Kellogg International Food Security Award and Lectureship

Christiani Jeyakumar Henry, PhD Director, Clinical Nutrition Research Centre A*STAR and Professor, Department of Biochemistry, National University of Singapore

Elizabeth Fleming Stier Award

Mary Kay Pohlschneider, PhD

Senior Faculty Lecturer, The Ohio State University

Myron Solberg Award Ken Lee, PhD Professor, The Ohio State University

Valente B. Alvarez, PhD Professor and Director, The Ohio State University Industries Center

Gerhard J. Haas Achievement Award Ahmed Yousef, PhD Professor, The Ohio State University

Han-Seok Seo, PhD
Associate Professor and Director of the University of
Arkansas Sensory Service Center, University of ArkansasFayetteville

Research and Development Award Lisa J. Mauer, PhD

Professor of Food Science & Director of the Center for Food Safety Engineering, Purdue University

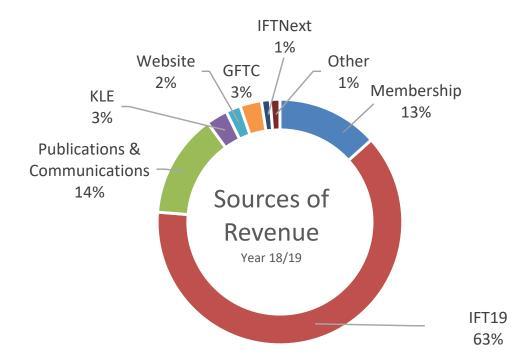
Suzanne Pecore Sensory Science Consultant, P & D Consulting LLC

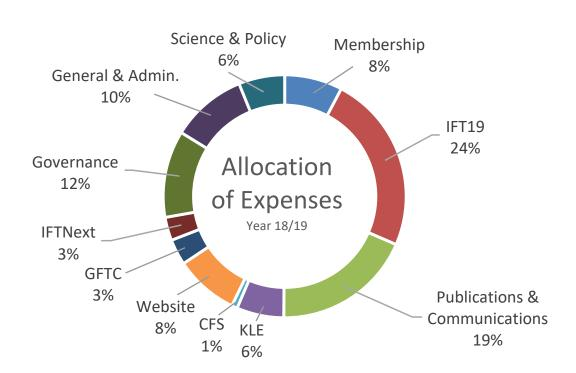
Calvert L. Willey Distinguished Service Award
Kiyoko Kubomura, PhD
President, Kubomura Food Advisory Consultants



FINANCIAL REPORT

- IFT operating income from FY 18/19 was (2.1M).
- Investment income which includes dividends, interest and market gains totaled \$184K.
- During FY 18/19, IFT invested \$1.4M of reserves in various program areas.
- Overall, IFT decreased its reserves by approximately (\$3.3M).
- IFT's financial position remains very strong.
- Reserves (net assets) are approximately \$31.3M, which represents aproximately 135% of the FY 19/20 budgeted operating expenses.
- An annual audit was completed by the accounting firm, Clifton Larson Allen LLP. IFT
 received an unmodified opinion, which is the highest opinion given by auditing firms,
 and the audit was finalized without any adjusting journal entries.







FINANCIAL REPORT

Institute of Food Technologists, Inc. IFT - Statement of Financial Position As of August 31, 2019

Total Liabilities and Net Assets

Long-Term Asset - Misc. 304,613 216,573 Total Long Term Investments 35,181,211 38,997,247 Total Property & Equipment 1,823,171 1,840,111 Total Assets 40,107,644 44,004,486		Fiscal Year Ending 08/31/19	Fiscal Year Ending 08/31/18
Accounts Receivable 681,048 1,084,510 Prepaid Expenses 803,854 728,524 Deferred Charges 0	ASSETS		
Accounts Receivable 681,048 1,084,510 Prepaid Expenses 803,854 728,524 Deferred Charges 0	Cash and Cash Equivalents	1,313,748	1,137,522
Deferred Charges 0 0 Total Current Assets 2,798,650 2,950,556 Long-Term Asset - Misc. 304,613 216,573 Total Long Term Investments 35,181,211 38,997,247 Total Property & Equipment 1,823,171 1,840,111 Total Assets 40,107,644 44,004,486 LIABILITIES & NET ASSETS Liabilities Total Accounts Payable - IFT 457,149 1,563,904 Total Accrued Expenses 1,658,464 1,460,579 Deferred Revenue 1,131,209 1,285,798 Total Deferred Dues 1,131,209 1,285,798 Total Deferred Subscriptions 118,873 134,460 Total Deferred Revenue 5,502,090 5,155,560 Deferred Revenue 5,502,090 5,155,560 Deferred Revenue 890,999 992,829 Deferred Council Fd. Admin. 880 0 Deferred Liability - Misc. 304,519 216,573 Total Liabilities 8,814,101 9,389,445 NET - Scrowth		681,048	
Total Current Assets 2,798,650 2,950,556 Long-Term Asset - Misc. 304,613 216,573 Total Long Term Investments 35,181,211 38,997,247 Total Property & Equipment 1,823,171 1,840,111 Total Assets LIABILITIES & NET ASSETS Liabilities Total Accounts Payable - IFT 457,149 1,563,904 Total Accrued Expenses 1,658,464 1,460,579 Deferred Revenue Total Deferred Dues 1,131,209 1,285,798 Total Deferred Subscriptions 118,873 134,460 Total Deferred Annual Meeting 3,875,039 3,293,921 Other 376,970 441,381 Sub-total Deferred Revenue 5,502,090 5,155,560 Deferred-Council Fd. Admin. 880 0 Deferred Liability - Misc. 304,519 216,573 Total Liabilities NET ASSETS Unrestricted: IFT - Undesignated 34,301,811 32,726,993	Prepaid Expenses	803,854	728,524
Long-Term Asset - Misc. 304,613 216,573 Total Long Term Investments 35,181,211 38,997,247 Total Property & Equipment 1,823,171 1,840,111 Total Assets 40,107,644 44,004,486 LIABILITIES & NET ASSETS Liabilities Total Accounts Payable - IFT 457,149 1,563,904 Total Accrued Expenses 1,658,464 1,460,579 Deferred Revenue Total Deferred Dues 1,131,209 1,285,798 Total Deferred Subscriptions 118,873 134,460 Total Deferred Annual Meeting 3,875,039 3,293,921 Other 376,970 441,381 Sub-total Deferred Revenue 5,502,090 5,155,560 Deferred Rent Abatement 890,999 992,829 Deferred Council Fd. Admin. 880 0 0 Deferred Liability - Misc. 304,519 216,573 Total Liabilities 8,814,101 9,389,445 NET ASSETS Unrestricted: IFT - Undesignated 34,301,811 32,726,993 IFT - Growth Opportunity Fund 0 0 0 0 IFT - IFTSA 313,230 194,550 Net Income (Loss) YTD 3,321,498 1,693,498	Deferred Charges	0	0
Total Long Term Investments 35,181,211 38,997,247 Total Property & Equipment 1,823,171 1,840,111 Total Assets 40,107,644 44,004,486 LIABILITIES & NET ASSETS Liabilities Total Accounts Payable - IFT 457,149 1,563,904 Total Accrued Expenses 1,658,464 1,460,579 Deferred Revenue Total Deferred Dues 1,131,209 1,285,798 Total Deferred Subscriptions 118,873 134,460 Total Deferred Annual Meeting 3,875,039 3,293,921 Other 376,970 441,381 Sub-total Deferred Revenue 5,502,090 5,155,560 Deferred Rent Abatement 890,999 992,829 Deferred Liability - Misc. 304,519 216,573 Total Liabilities NET ASSETS Unrestricted: IFT - Undesignated 34,301,811 32,726,993 IFT - Growth Opportunity Fund 0 0 0 IFT - IFTSA 313,230 194,550	Total Current Assets	2,798,650	2,950,556
Total Property & Equipment 1,823,171 1,840,111 Total Assets 40,107,644 44,004,486 LiABILITIES & NET ASSETS Liabilities Total Accounts Payable - IFT 457,149 1,563,904 Total Accrued Expenses 1,658,464 1,460,579 Deferred Revenue 1,131,209 1,285,798 Total Deferred Dues 1,131,209 1,285,798 Total Deferred Subscriptions 118,873 134,460 Total Deferred Annual Meeting 3,875,039 3,293,921 Other 376,970 441,381 Sub-total Deferred Revenue 5,502,090 5,155,560 Deferred Rent Abatement 890,999 992,829 Deferred-Council Fd. Admin. 880 0 Deferred Liability - Misc. 304,519 216,573 Total Liabilities NET ASSETS Unrestricted: IFT - Undesignated 34,301,811 32,726,993 IFT - Growth Opportunity Fund 0 0	Long-Term Asset - Misc.	304,613	216,573
Total Assets 40,107,644 44,004,486	Total Long Term Investments	35,181,211	38,997,247
LIABILITIES & NET ASSETS Liabilities Total Accounts Payable - IFT 457,149 1,563,904 Total Accrued Expenses 1,658,464 1,460,579 Deferred Revenue Total Deferred Dues 1,131,209 1,285,798 Total Deferred Subscriptions 118,873 134,460 Total Deferred Annual Meeting 3,875,039 3,293,921 Other 376,970 441,381 Sub-total Deferred Revenue 5,502,090 5,155,560 Deferred Rent Abatement 890,999 992,829 Deferred-Council Fd. Admin. 880 0 Deferred Liability - Misc. 304,519 216,573 Total Liabilities 8,814,101 9,389,445 NET ASSETS Unrestricted: IFT - Undesignated 34,301,811 32,726,993 IFT - Growth Opportunity Fund 0 0 IFT - IFTSA 313,230 194,550 Net Income (Loss) YTD (3,321,498) 1,693,498	Total Property & Equipment	1,823,171	1,840,111
Liabilities Total Accounts Payable - IFT 457,149 1,563,904 Total Accound Expenses 1,658,464 1,460,579 Deferred Revenue Total Deferred Dues 1,131,209 1,285,798 Total Deferred Subscriptions 118,873 134,460 Total Deferred Annual Meeting 3,875,039 3,293,921 Other 376,970 441,381 Sub-total Deferred Revenue 5,502,090 5,155,560 Deferred Rent Abatement 890,999 992,829 Deferred-Council Fd. Admin. 880 0 Deferred Liability - Misc. 304,519 216,573 Total Liabilities 8,814,101 9,389,445 NET ASSETS Unrestricted: IFT - Undesignated 34,301,811 32,726,993 IFT - Growth Opportunity Fund 0 0 IFT - IFTSA 313,230 194,550 Net Income (Loss) YTD (3,321,498) 1,693,498	Total Assets	40,107,644	44,004,486
Total Accounts Payable - IFT Total Accrued Expenses 457,149 1,658,904 1,460,579 Deferred Revenue Total Deferred Dues Total Deferred Subscriptions Total Deferred Annual Meeting Total Deferred Annual Meeting 3,875,039 3,293,921 0ther 376,970 441,381 3,875,039 3,293,921 0ther 376,970 441,381 Sub-total Deferred Revenue 5,502,090 5,155,560 5,502,090 5,155,560 Deferred Rent Abatement 890,999 992,829 Deferred-Council Fd. Admin. 880 0 0 0 Deferred Liability - Misc. 304,519 216,573 216,573 Total Liabilities 8,814,101 9,389,445 8,814,101 9,389,445 NET ASSETS Unrestricted: IFT - Undesignated IFT - Growth Opportunity Fund 0 0 0 194,550 Net Income (Loss) YTD (3,321,498) 1,693,498 1,693,498	LIABILITIES & NET ASSETS		
Total Accounts Payable - IFT Total Accrued Expenses 457,149 1,658,904 1,460,579 Deferred Revenue Total Deferred Dues Total Deferred Subscriptions Total Deferred Annual Meeting Total Deferred Annual Meeting 3,875,039 3,293,921 0ther 376,970 441,381 3,875,039 3,293,921 0ther 376,970 441,381 Sub-total Deferred Revenue 5,502,090 5,155,560 5,502,090 5,155,560 Deferred Rent Abatement 890,999 992,829 Deferred-Council Fd. Admin. 880 0 0 0 Deferred Liability - Misc. 304,519 216,573 216,573 Total Liabilities 8,814,101 9,389,445 8,814,101 9,389,445 NET ASSETS Unrestricted: IFT - Undesignated IFT - Growth Opportunity Fund 0 0 0 194,550 Net Income (Loss) YTD (3,321,498) 1,693,498 1,693,498	Liabilities		
Total Accrued Expenses 1,658,464 1,460,579 Deferred Revenue Total Deferred Dues 1,131,209 1,285,798 Total Deferred Subscriptions 118,873 134,460 Total Deferred Annual Meeting 3,875,039 3,293,921 Other 376,970 441,381 Sub-total Deferred Revenue 5,502,090 5,155,560 Deferred Rent Abatement 880 0 Deferred-Council Fd. Admin. 880 0 Deferred Liability - Misc. 304,519 216,573 Total Liabilities NET ASSETS Unrestricted: IFT - Undesignated 34,301,811 32,726,993 IFT - Growth Opportunity Fund 0 0 IFT - IFTSA 313,230 194,550 Net Income (Loss) YTD (3,321,498) 1,693,498		457.149	1.563.904
Total Deferred Dues 1,131,209 1,285,798 Total Deferred Subscriptions 118,873 134,460 Total Deferred Annual Meeting 3,875,039 3,293,921 Other 376,970 441,381 Sub-total Deferred Revenue 5,502,090 5,155,560 Deferred Rent Abatement 890,999 992,829 Deferred-Council Fd. Admin. 880 0 Deferred Liability - Misc. 304,519 216,573 Total Liabilities 8,814,101 9,389,445 NET ASSETS Unrestricted: IFT - Undesignated 34,301,811 32,726,993 IFT - Growth Opportunity Fund 0 0 IFT - IFTSA 313,230 194,550 Net Income (Loss) YTD (3,321,498) 1,693,498			
Total Deferred Subscriptions 118,873 134,460 Total Deferred Annual Meeting 3,875,039 3,293,921 Other 376,970 441,381 Sub-total Deferred Revenue 5,502,090 5,155,560 Deferred Rent Abatement 890,999 992,829 Deferred-Council Fd. Admin. 880 0 Deferred Liability - Misc. 304,519 216,573 Total Liabilities 8,814,101 9,389,445 NET ASSETS Unrestricted: IFT - Undesignated 34,301,811 32,726,993 IFT - Growth Opportunity Fund 0 0 IFT - IFTSA 313,230 194,550 Net Income (Loss) YTD (3,321,498) 1,693,498	Deferred Revenue		
Total Deferred Annual Meeting Other 3,875,039 3,293,921 Other 376,970 441,381 Sub-total Deferred Revenue 5,502,090 5,155,560 Deferred Rent Abatement 890,999 992,829 Deferred-Council Fd. Admin. 880 0 Deferred Liability - Misc. 304,519 216,573 Total Liabilities NET ASSETS Unrestricted: IFT - Undesignated 34,301,811 32,726,993 IFT - Growth Opportunity Fund 0 0 IFT - IFTSA 313,230 194,550 Net Income (Loss) YTD (3,321,498) 1,693,498	Total Deferred Dues	1,131,209	1,285,798
Other 376,970 441,381 Sub-total Deferred Revenue 5,502,090 5,155,560 Deferred Rent Abatement 890,999 992,829 Deferred-Council Fd. Admin. 880 0 Deferred Liability - Misc. 304,519 216,573 Total Liabilities 8,814,101 9,389,445 NET ASSETS Unrestricted: IFT - Undesignated 34,301,811 32,726,993 IFT - Growth Opportunity Fund 0 0 IFT - IFTSA 313,230 194,550 Net Income (Loss) YTD (3,321,498) 1,693,498	Total Deferred Subscriptions	118,873	134,460
Sub-total Deferred Revenue 5,502,090 5,155,560 Deferred Rent Abatement 890,999 992,829 Deferred-Council Fd. Admin. 880 0 Deferred Liability - Misc. 304,519 216,573 Total Liabilities 8,814,101 9,389,445 NET ASSETS Unrestricted: IFT - Undesignated 34,301,811 32,726,993 IFT - Growth Opportunity Fund 0 0 IFT - IFTSA 313,230 194,550 Net Income (Loss) YTD (3,321,498) 1,693,498	Total Deferred Annual Meeting	3,875,039	3,293,921
Deferred Rent Abatement 890,999 992,829 Deferred-Council Fd. Admin. 880 0 Deferred Liability - Misc. 304,519 216,573 Total Liabilities 8,814,101 9,389,445 NET ASSETS Unrestricted: IFT - Undesignated 34,301,811 32,726,993 IFT - Growth Opportunity Fund 0 0 IFT - IFTSA 313,230 194,550 Net Income (Loss) YTD (3,321,498) 1,693,498	Other	376,970	441,381
Deferred-Council Fd. Admin. 880 0 Deferred Liability - Misc. 304,519 216,573 Total Liabilities 8,814,101 9,389,445 NET ASSETS Unrestricted: IFT - Undesignated IFT - Growth Opportunity Fund 0 0 IFT - IFTSA 313,230 194,550 Net Income (Loss) YTD (3,321,498) 1,693,498	Sub-total Deferred Revenue	5,502,090	5,155,560
Deferred-Council Fd. Admin. 880 0 Deferred Liability - Misc. 304,519 216,573 Total Liabilities 8,814,101 9,389,445 NET ASSETS Unrestricted: IFT - Undesignated 34,301,811 32,726,993 IFT - Growth Opportunity Fund 0 0 IFT - IFTSA 313,230 194,550 Net Income (Loss) YTD (3,321,498) 1,693,498	Deferred Rent Abatement	890,999	992,829
Total Liabilities 8,814,101 9,389,445 NET ASSETS Unrestricted: IFT - Undesignated 34,301,811 32,726,993 IFT - Growth Opportunity Fund 0 0 IFT - IFTSA 313,230 194,550 Net Income (Loss) YTD (3,321,498) 1,693,498	Deferred-Council Fd. Admin.		
NET ASSETS Unrestricted: IFT - Undesignated 34,301,811 32,726,993 IFT - Growth Opportunity Fund 0 0 IFT - IFTSA 313,230 194,550 Net Income (Loss) YTD (3,321,498) 1,693,498	Deferred Liability - Misc.	304,519	216,573
Unrestricted: IFT - Undesignated	Total Liabilities	8,814,101	9,389,445
IFT - Undesignated 34,301,811 32,726,993 IFT - Growth Opportunity Fund 0 0 IFT - IFTSA 313,230 194,550 Net Income (Loss) YTD (3,321,498) 1,693,498	NET ASSETS		
IFT - Growth Opportunity Fund 0 0 IFT - IFTSA 313,230 194,550 Net Income (Loss) YTD (3,321,498) 1,693,498	Unrestricted:		
IFT - IFTSA 313,230 194,550 Net Income (Loss) YTD (3,321,498) 1,693,498	IFT - Undesignated	34,301,811	32,726,993
Net Income (Loss) YTD (3,321,498) 1,693,498	IFT - Growth Opportunity Fund	0	0
	IFT - IFTSA	313,230	194,550
Total Net Assets 31,293,543 34,615,041	Net Income (Loss) YTD	(3,321,498)	1,693,498
	Total Net Assets	31,293,543	34,615,041

40,107,644

44,004,486

