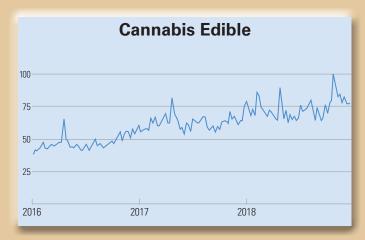
© MartinPrescott/istock, © greyj/iStock/Getty Images, D VICTOR/DigitalVision Vectors/Getty Images, © Ganna Galata/iStock/ Getty Images

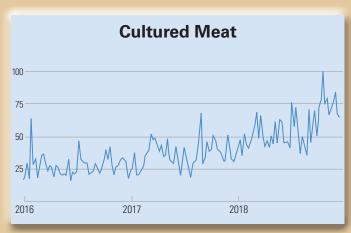
Searching Food Trends

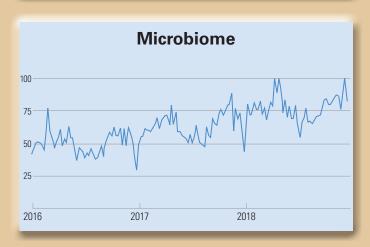
Based on Google Search, Google Trends (https://trends.google.com/trends/) shows how often a particular search term is entered relative to the total search volume across various regions of the world. Below are Google Trends charts of six food-related search terms.

The numbers in the y-axis represent search interest relative to the highest point on the chart for the given region (in this case global) and time (from Jan. 1, 2016 to Dec. 14, 2018). A value of 100 is the peak popularity for the term. A value of 50 means that the term is half as popular.

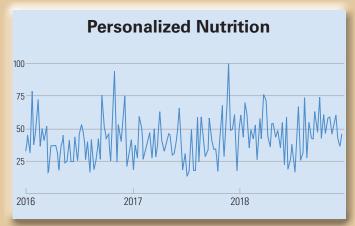












92 food technology 01.19 • www.ift.org Source: Google Trends